

FS14-120x120-IR860-M-CLR-S

LED Four-side lighting for Machine Vision



CE

evotron GmbH & Co. KG Pfütschbergstraße 16 98527 Suhl / Germany

& +49 (0) 3681-4529950

- ⊠ support@evotron-gmbh.de
- S www.evotron-gmbh.de

Disposal

This product is RoHS compliant. This product may be returned to the manufacturer for proper disposal.

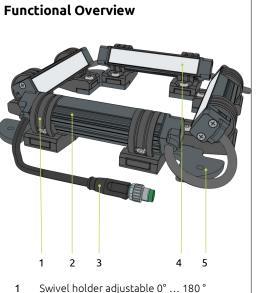
The product itself must not be disposed of in the domestic waste.

WEEE-Reg.-Nr. DE85473784

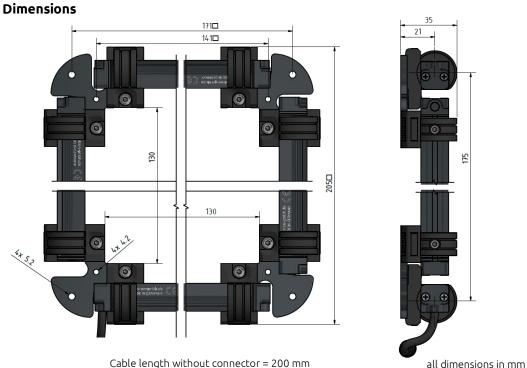
Product Properties

The LED four-side lighting FS14 consist of four swivelling line lights. This makes it easy to set up complex lighting scenes quickly and easily. The patented swivel mount prevents a migration of the light sources during the rotation, thus eliminating time-consuming adjustment work. The integrated Light Sensor Processor - LSP guarantees high precision and long-term stability of the lighting parameters.

- Homogeneous, bright object illumination due to integrated optics
- Impact resistant Corning® Gorilla®Glass cover
- Setting the illumination angle from 0° to 180°
- Simple and fast setup
- Integrated Light Sensor Processor LSP
- Auto Calibration Monitoring Brightness • Monitoring the current LED temperature
- High reliability, long life
- Active reverse polarity protection
- Integrated ESD protection
- Compact, robust, ready to install Plug & Play
- Flash operation with 10-time overcurrent
- Operation with standard lighting controllers
- Protection rating IP67



- 2 LED liahtina modules
- 3 Robotics connection cable with M8 plug
- 4 Illuminated fields with glass cover
- 5 Mounting bracket with mounting hole



Cable length without connector = 200 mm

Technical Data				
LED-Colour, Wavelength	Infrared, 860 nm			
Radiation Angle	30° / 0° 180°			
Optical Material	Glass			
Dimension Light Field (B x L)	14 mm x 120 mm			
Dimension Housing (H x B x L)	204 mm x 204 mm x 35 mm			
Housing Material	Aluminium / PA12			
Weight	412 g			
Protection Rating	IP 67			
Protection Class	III, Safety Extra Low Voltage (SELV)			
Risk Group (DIN EN 62471)	Free Group			
Thermal Protection T _{MAX}	85 °C			
Plug type	M8-male, 4-pins			
Continuous Operation	Min	Nom	Max	
LED-Current	0 A	2.4 A	2.4 A	
LED-Forward Voltage	-	12.4 V	13.6 V	
Power Consumption	0 W	29.8 W	32.6 W	
Flash Mode	Min	Nom	Max	
LED-Current	0 A	-	16.8 A	
LED-Forward Voltage	-	-	16.0 V	
Power Consumption @ Pulse (t _{PULS} 300 µs)	0 W	-	268.8 W	

Intended Use

This LED lighting is intended solely for use in the field of industrial automation technology, laboratory metrology and industrial image processing.

The permissible ambient conditions for the transport, assembly and operation of the module must be observed.



Operate this LED lighting only in perfect, undamaged condition.

Configure the application so that the LED lighting is always within its technical specification.

Improper installation can damage the LED lighting.

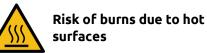
Installation, assembly and commissioning must be carried out by qualified personnel.



Flickering, glare and stroboscopic effects can cause psychological disorders such as headache, discomfort or fatigue.

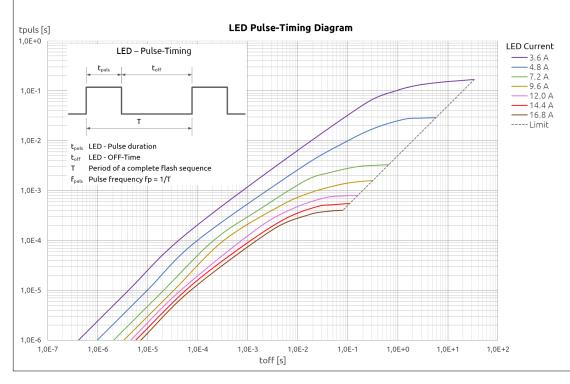


A strong glare effect may cause a temporary reduction in eyesight, which may cause irritations or accidents.



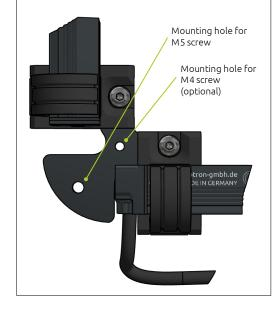
The lighting surface can reach a housing temperature of greater than 55 °C during operation.

Do not cover or touch the lighting during operation.



Mounting

The mounting of the module takes place via the four mounting holes of the at the corners arranged mounting brackets. M5 Screws or optionally M4 screws can be used.



Putting into operation

Continuous light

Operate the LED lighting only with the parameters specified in the table Technical Data.

Flash Mode

In flash mode, the lighting can be pulsed with a multiple overcurrent.

From the *LED Pulse-Timing Diagram*, the required minimum OFF-Time **toff** can be read directly for the selected flash duration **tpuls**.

- Select flash pulse duration tpuls on the Yaxis
- 2. Select the desired LED current curve
- Read toff at the intersection on the X-axis
 The maximum possible flash frequency fpuls_max is calculated by
 - fpuls_max = 1/(tpuls+toff).

Protection Functions

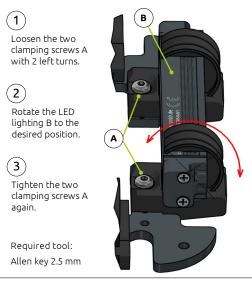
The active polarity reversal protection prevents damage to the LED lighting when the connections are reversed.

Cleaning

For the glass surface, use a cleaner suitable for optical components.

Adjustment of the illumination angle

The illumination angle of the 4 LED lighting modules can be adjusted with the integrated swivel holders in the range of 0° to 180°. The rotational movement is absolute invariant to the light axis. The rotation takes place exactly around the centre of the light source.



Connection Plan

The LED lighting must be controlled with a suitable current source.

All evotronLIGHT lighting controllers or other commercially available LED controllers with a controlled current output are suitable for operation.

Pin Assignment M8 male 4-pin

	PIN 1	Brown	+I _{LED}
24	PIN 2	White	SD *
1 3	PIN 3	Blue	-I _{LED}
	PIN 4	Black	SG *

* These pins are only used by LED-lighting controllers with evotronLIGHT technology – otherwise do not connect.

IMPORTANT NOTICE



Do not connect the LED lighting directly to a 24V power source or to any power supply.